# To wrap or to not wrap cucumbers?

Chandrima Shrivastava<sup>a</sup>, Eleonora Crenna<sup>b</sup>, Seraina Schudel<sup>a</sup>, Kanaha Shoji<sup>a</sup>, Daniel Onwude<sup>a</sup>, Roland Hischier<sup>b</sup>, Thijs Defraeye<sup>a,\*</sup>

<sup>a</sup> Empa, Swiss Federal Laboratories for Materials Science and Technology, Laboratory for Biomimetic Membranes and Textiles, Lerchenfeldstrasse 5, CH-9014 St. Gallen, Switzerland

<sup>b</sup> Empa, Swiss Federal Laboratories for Materials Science and Technology, Technology and Society Laboratory, Lerchenfeldstrasse 5, CH-9014 St. Gallen, Switzerland

In light of increasing public pressure, retailers strive to remove plastic packaging as much as possible from fresh fruits and vegetables to reduce the environmental impacts along their supply chains. Plastic packaging, however, also has an important protective function, similar to the fruit's peel. For cucumbers transported from Spain and sold in Switzerland, our investigations in the form of a life cycle assessment study showed that the plastic wrapping has a rather low environmental impact (only about 1%) in comparison to the total environmental impacts of the fruit from grower to grocer. Hence, each cucumber that has to be thrown away has the equivalent environmental impact of 93 plastic cucumber wraps. We found that plastic wrapping protects the environment more by saving more cucumbers from spoilage than it harms the environment by the additional use of plastic. If, by using the plastic wrap, we reduce cucumber losses at retail even by only 1.1%, its use has already a net environmental benefit. Currently, in the cucumber import supply chain from Spain to Switzerland, the use of plastic wrapping lowers the cucumber losses at retail by an estimated 4.8%; therefore, it makes sense to use it from an environmental perspective. The environmental benefit of food waste reduction due to plastic wrapping the cucumbers was found to be 4.9 times higher than the negative environmental impact due to the packaging itself. Alternative strategies to preserve fresh cucumbers without using plastic wrapping will have to compete with this challenging limit.

*Keywords*: food packaging; food waste; cucumber; plastic; life cycle assessment; supply chain.

# 1. Introduction

Perishable fruits and vegetables wrapped in plastic - such as cucumbers - are a common sight in supermarkets today. However, in recent times, there has been an increasing aversion in consumers towards the use of such plastic packaging. Most consumers identify the sustainability of a food product, especially fresh fruits and vegetables, more so by the minimal presence or complete absence of plastic packaging. They tend to perceive plastic as a symbol of the throwaway society (Wohner, Pauer, Heinrich, & Tacker, 2019). At the same time, consumers use plastic packaging with much less reluctance for other food commodities to keep them fresh, for example, cooked foods, cheese, or meat in the fridge. As the perception of sustainability is increasingly becoming a crucial driver for purchase decisions, there has been a growing interest in retailers to minimize or eliminate the use of packaging, to project a product as environmentally sustainable. But this negative side of plastic packaging is largely overestimated by consumers in comparison to other personal actions with much higher impacts (Bilstein, 2019; White & Lockyer, 2020; Wynes & Nicholas, 2017). A typical example is the controversy of plastic versus paper bags for shopping. Here, paper bags hold a much higher environmental impact due to their higher weight (Hischier, 2019) but are nevertheless perceived to be more environmentally-friendly by many consumers. Therefore, it is imperative that the consumer is periodically made aware of the

actual impacts of packaging in relation to the entire supply chain of a food product such as cucumbers, which is precisely the aim of this study.

The protective role of plastic packaging is often not fully known by consumers. The wrapping serves to protect perishable produce from undue moisture loss and contamination, thus prolonging their longevity or shelf life in a similar way as the peel of a fruit or vegetable. Studies have reported that cucumbers wrapped in plastic have a shelf life almost three times longer than unwrapped cucumbers due to reduced moisture loss (Barlow & Morgan, 2013; Dhall, Sharma, & Mahajan, 2012; WRAP, 2018). Hence, the plastic wrapping increases the amount of time that the product can be displayed on shelves of a supermarket and that they stay fresh after purchase. This is particularly important for all fruits and vegetables that are imported from abroad. In a situation where such fruits and vegetables (such as cucumbers) are sourced locally, the plastic wrapping can often successfully be omitted due to the much shorter and less time-consuming supply chain. However, the plastic wrapping is much more critical for imported cucumbers, which traverse a longer journey from farm to fork. Recent efforts by several retailers to omit plastic wrapping for cucumbers have actually resulted in much higher amounts of food waste for imported products (see "Aldi, Edeka, Penny, Rewe: Gurken aus Spanien landen tonnenweise im Müll -FOCUS Online," 2019). Increased food waste due to the omission of plastic packaging increases the environmental impact due to the

<sup>\*</sup> Corresponding author: thijs.defraeye@empa.ch (T. Defraeye) Empa, Swiss Federal Laboratories for Materials Science and Technology, Laboratory for Biomimetic Membranes and Textiles, Lerchenfeldstrasse 5, CH-9014 St. Gallen, Switzerland

#### Preprint

embodied energy and natural resources going into the production, distribution, and disposal of the food. The use of plastic wrapping can prevent such food waste, and therefore may not necessarily be an unsustainable solution. However, it is of paramount importance that when removing the plastic wrapping, we do not harm the environment more by increasing the carbon footprint of the supply chain due to higher food losses. This tradeoff is, however, very dependent to the specific supply chain that is targeted.

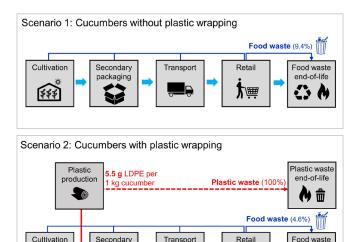
In the present study, we first answer the question of how relevant is the environmental impact of plastic wrapping within the cucumber import supply chain, compared to the total environmental impacts of the cucumber itself. For this, we target the entire chain of cucumbers imported to Switzerland from Spain and consider plastic wrapping for every single cucumber. Secondly, we answer here the question of how much reduction in food waste must the plastic wrapping bring about, in order that its beneficial effect of reducing food waste outweighs the negative impact of the plastic packaging itself.

# 2. Materials and methods

To answer these two questions, we investigated the supply chain of cucumbers by the support of a simplified Life Cycle Assessment (LCA) study. LCA is a widely used method to record and assess the effects of human activities on the environment, taking into account effects on water, land, and air along the entire value chain of a product or service (Ness, Urbel-Piirsalu, Anderberg, & Olsson, 2007), standardized within the ISO 14'040 series. Here we speak about a simplified LCA study, as we directly used the LCIA results from the inventory datasets out of Ecoinvent (version 3.6) as background system (Wernet et al., 2016) detailed in the Supplementary Materials. The LCIA results have then been linked with the specific data from the investigated cucumber supply chain (i.e. the case-specific life cycle inventory data described in the section below on Life cycle inventory).

#### 2.1 Goal and scope definition

For this study, we analyzed the supply chain of cucumbers imported from Spain and sold by retailers in Switzerland. The annual volume of cucumbers imported by a retailer in the Swiss market amounts to 3408 metric tons of cucumber (Personal communication, 2020). The analysis was conducted for two different scenarios: scenario 1 of a supply chain for cucumbers without plastic wrapping, and scenario 2 of a supply chain for cucumbers with a plastic wrap for each cucumber (**Fig. 1**).



**Figure 1:** Life cycle stages in the supply chain of cucumbers imported from Spain to Switzerland, corresponding to the two examined scenarios: without plastic wrapping (scenario 1) and with plastic wrapping (scenario 2). The share of food waste in both scenarios (i.e. 9.4% and 4.6%) has been accounted for in the calculations, so that 1 tonne of cucumber is sold at retail for both scenarios. This figure has been designed using resources from Flaticon.com.

packaging

\$\$\$

end-of-life

() ()

**™** 

The system boundaries considered were each time from farm to point-of-sale (or grower to grocer), including the stages of agricultural production, packaging, distribution, retail, and end-of-life. The consumption stage was neglected due to the lack of data on food waste and consumer behavior in households. This assumption implies that the indirect effect of prolonged shelf life of the packaged cucumber after purchase is neglected, which would have, in turn, lowered the likelihood of food waste in households. The disposal of the packaging material, as well as the end-of-life of food waste during retail, were included in the analysis according to the current practice in Switzerland. For food waste disposal, we considered that 95% is composted (including the fraction actually used for feeding livestock), 3% is incinerated, and the remaining 2% is disposed of in landfill (Baier, Mosberger, Gröbly, Buchli, & Müller, 2016; Kawecki, Scheeder, & Nowack, 2018).

The functional unit chosen in our analysis was 1 metric ton (or 1 tonne) of cucumbers sold at retail, to compare the actual amount of product delivered by the cucumber supply chain. It was assumed here that 5.5 g of low-density polyethylene (LDPE) is required for wrapping 1 kg of cucumber (Davis, 2011). Therefore, a standard-sized cucumber, typically weighing about 350 g, requires 1.93 g of plastic wrapping.

#### 2.2 Life cycle inventory

Primary data related to the production and distribution of cucumbers in the Swiss market were obtained directly from a Swiss retailer. The distance for land transport of cucumbers in refrigerated trailers from suppliers in Spain to distribution centers in Switzerland was approximately 1200 km (Georg, 2019). The data of the food waste of Austrian retailers were used to estimate the difference in food waste at retail for cucumbers without plastic wrap (9.4%) and with plastic wrapping (4.6%) (Denkstatt, 2017). This estimated share of food waste was included in the starting volume of cucumbers cultivated (1103.75 and 1048.22 kg cucumber for scenarios 1 and 2, respectively), so that resultantly 1 metric ton of cucumber is sold at retail for both the scenarios. Such an approach provides a better assessment of environmental impacts due to the embodied upstream resources and energy invested in food.

The end-of-life for plastic packaging waste was evaluated considering the amount of plastic used to wrap all the cucumbers, including those sold and wasted. Preharvest food losses during agricultural production were not considered, as we assumed that these losses do not differ between both scenarios. The losses occurring during transportation were omitted due to lack of specific information, acknowledging that this might underestimate the impacts of food waste along the supply chain. Secondary data for energy supply, packaging production, refrigerated transport, and waste treatment were calculated or obtained from literature for similar supply chains (Girgenti, Peano, Baudino, & Tecco, 2014; Vinyes et al., 2017). The life cycle inventory of the supply chain of cucumbers according to the scenarios considered in this study is presented in **Table 1**.

#### 2.3 Life cycle impact assessment

We assessed the environmental impact of the cucumber supply chain by focusing on climate change. Here, we selected the global warming potential (GWP, kg CO2-eq) as a measure of the environmental impact from greenhouse gas emission (IPCC, 2013). The GWP for the cultivation of cucumbers in a greenhouse was considered to be 2.13 kg CO2-eq/kg cucumber, as obtained from collected meta-analysis data (Clune, Crossin, & Verghese, 2017). This study primarily focuses on the GWP, although the trade-off between food waste and plastic packaging will also manifest itself in other impact categories. However, for impact categories such as land use, water use, and eutrophication, the impact of producing food (and consequently food waste) is very large relative to the impacts of plastic wrapping; therefore, these categories were not chosen for a comparative study (Nemecek, Jungbluth, i Canals, & Schenck, 2016). Note that in this study, we omitted the impact of eco-toxicity due to microplastics, as their fate and impacts are still not fully understood (Phal et al., 2019).

**Table 1:** Life cycle inventory of the supply chain of cucumbers according to the scenarios presented in this study. Scenario 1 represents the supply chain of cucumbers without plastic wrapping and scenario 2 represents the cucumber supply chain with plastic wrapping. The starting volume of cucumbers cultivated (1103.75 and 1048.22 kg cucumber for scenarios 1 and 2, respectively) included the share of food waste in the respective scenarios (i.e. 9.4% and 4.6%), to provide the functional unit of 1 metric ton of cucumber is sold at retail for both the scenarios.

Life cycle stage	Description	Unit	Scenario 1	Scenario 2
Cultivation	Cucumber production in greenhouse	kg	1103.75	1048.22
Primary packaging	Plastic film production (LDPE)	kg	NA	5.77
	Energy for wrapping	kWh	NA	10.48
Secondary packaging	Corrugated board box	kg	81.68	77.57
	Pallet	unit	0.87	0.82
Transportation	Lorry with refrigeration machine, cooling	tkm	1423.60	1358.85
Retail	Energy for electricity	kWh	325.47	309.09
	Water sprayed for hydration	kg	11.04	NA
End-of-life food waste	Composting (95%)	kg	98.57	45.81
	Incineration (3%)	kg	3.11	1.45
	Landfill (2%)	kg	2.08	0.96
End-of-life plastic waste	Incineration (100%)	kg	NA	5.77

LDPE, low-density polyethylene. NA, not applicable. tkm, tonne x km.

#### 2.4 Environmental break-even point estimation

Dealing with the trade-off between food waste and plastic waste highlighted the importance of pinpointing exactly when it is ecologically better to use plastic wrapping. To this end, we calculated the environmental break-even point. This break-even point corresponds to how much reduction in food losses must the plastic wrapping induce, so that the use of plastic wrapping results in a net environmental benefit. These calculations were implemented using the Solver add-in of Microsoft Excel (2016).

#### 3. Results

# 3.1 Relevance of plastic packaging within the cucumber supply chain (Question 1)

**Table 2** presents the climate change-related impacts for the scenarios with and without plastic wrapping. Comparing the absolute numbers for the cucumber supply chain from Spain to Switzerland, the scenario with plastic wrapping leads to a 4% lower impact than the scenario without the wrapping.

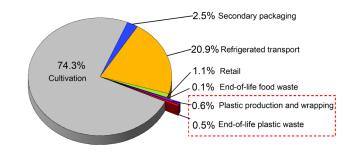
**Table 2:** Climate change impact expressed as kg  $CO_2$ -eq per metric ton of cucumber sold at retail, for the cucumber supply chain without plastic wrapping (Scenario 1) and with plastic wrapping (Scenario 2). The share of impact of each stage is reported as a percentage.

Life avale stag	Description	Scenario 1		Scenario 2	
Life cycle stage		kg CO <sub>2-eq</sub>	%	kg CO <sub>2-eq</sub>	%
Primary	Plastic film production (LDPE)	NA	-	17	0.57
	Energy for wrapping	NA	-	1	0.04
End-of-life plastic waste	Incineration (100%)	NA	-	14	0.45
Cultivation	Cucumber production in greenhouse	2351	75.14	2233	74.34
Secondary	Corrugated board box	73	2.34	69	2.31
packaging	Pallet	6	0.20	6	0.19
Transportation	Lorry with refrigeration machine, cooling	658	21.02	627	20.90
Retail	Energy for electricity	34	1.10	33	1.09
	Water sprayed for hydration	0	0.00	NA	-
End-of-life food waste	Composting (95%)	5	0.16	2	0.08
	Incineration (3%)	0	0.00	0	0.00
	Landfill (2%)	1	0.04	1	0.02
Total balance	Summation	3128	100	3003	100

LDPE, low-density polyethylene. NA, not applicable.

Considering the total volume of cucumbers sold at retail (3408 tonnes of cucumber), we observe a net benefit of lowering greenhouse gas (GHG) emissions by about 426 tonne CO<sub>2</sub>-eq. If we convert this to the social cost of carbon assigned for every metric ton of CO<sub>2</sub>-eq. emitted (i.e., CHF 150 per tonne CO<sub>2</sub>-eq practiced by Swiss retailers (Gold Standard, 2016)), the use of plastic wrapping in this supply chain can lower the net CO<sub>2</sub> emissions by about CHF 64 000 (or USD 71 000) annually in monetary terms. Switzerland generates about 4.35 tonnes of CO<sub>2</sub> emissions per capita per year (Atlas, 2018). This implies that the net reduction in GWP due to the use of plastic wrapping for cucumbers already equates to the annual carbon footprint of 98 Swiss persons.

Our analysis for scenario 2 (with plastic wrapping for cucumbers) revealed that a substantial contribution to the environmental impact comes from the energy-related environmental releases of the greenhouse cultivation of cucumbers (74%). Refrigerated transportation contributes to about 20% of the total impact. The impacts of the production and disposal of plastic packaging are comparably small. Plastic wrapping accounts for only 1% of the GHG emissions in the entire life cycle of an imported cucumber (**Fig. 2**). The high climate change impact of cucumber cultivation results in a very high environmental benefit of reducing food waste. Then, every additional cucumber thrown away has a very high environmental cost due to the embodied energy and resources related to its production.



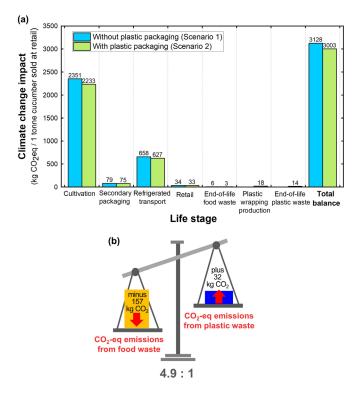
**Figure 2:** Contribution of each life cycle stage of scenario 2 (supply chain for cucumbers with plastic wrapping) to the climate change impact of the entire cucumber import supply chain, from grower to grocer. The contribution of the plastic wrapping towards the environmental impact is highlighted in the red dotted box.

The relevance of plastic packaging within the entire supply chain depends much on the actual impacts of the cultivation phase. Other studies show a relative contribution that varies between 0.5 and 10% (Denkstatt, 2017; Hanssen et al., 2017; Molina-Besch, Wikström, & Williams, 2019; Wikström, Williams, Verghese, & Clune, 2014; Williams & Wikström, 2011; Wohner et al., 2019). A comprehensive case-by-case analysis is necessary for different fruits and vegetables, as the net environmental impact considering product and packaging systems is very sensitive to small details. Contributing factors include cultivation in open fields instead of greenhouses (Zarei, Kazemi, & Marzban, 2019), heat source of the greenhouse, the amount and type of packaging used, and the 'food miles' associated with shorter supply chains for locally-sourced produce as opposed to longer supply chains for imported produce (Denkstatt, 2017; Stoessel, Juraske, Pfister, & Hellweg, 2012).

A comparison of the two scenarios revealed that using plastic wrapping for cucumbers clearly reduces the overall climate change impact (**Fig. 3 (a)**). This is primarily because the benefit of a reduction in food waste is much more than the additional impact caused by the plastic wrapping. Indeed, when we explicitly compare the impacts caused by food waste and plastic wrapping, we observe that the use of plastic wrapping lowers the environmental impact due to food waste by 157 kg CO<sub>2</sub>-eq per tonne cucumber, while itself having an impact of 32 kg CO<sub>2</sub>-eq per tonne cucumber. Thus, the benefit of using plastic packaging in reducing food waste is almost 4.9 times higher than the negative environmental impact due to the packaging itself (**Fig. 3 (b)**). This impact will likely be larger, as we did not

account for the reduced food waste at the consumer level due to wrapping.

For easier comparison, the impact of one wasted cucumber (i.e.  $0.992 \text{ kg CO}_2$ -eq) was equated with the impact of the plastic amount required for wrapping a single cucumber ( $0.0106 \text{ kg CO}_2$ -eq). It was found that every single cucumber thrown away equals the impacts of the plastic packaging needed to wrap 93 cucumbers.

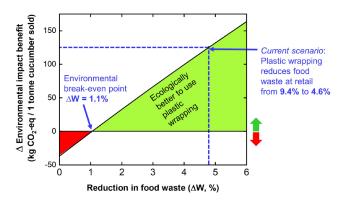


**Figure 3:** (a) Relative differences in climate change impact throughout the cucumber lifecycle for the reference scenarios: without plastic wrapping (scenario 1) and with plastic wrapping (scenario 2). Here, we explicitly compare the difference in environmental impact arising due to food waste at the retailer, including its upstream impact and the impact due to additional plastic packaging. (b) A direct cumulative comparison between  $CO_2$  emissions for the net balance comparing the impact of the reduction in food waste due to packaging with the impact of the packaging itself.

#### 3.2 Minimum reduction in food waste (Question 2)

The supply chain of cucumbers without plastic wrap has an estimated food waste of 9.4% at retail, which is more than twice higher than the estimated food waste occurring when plastic wrapping is used, namely 4.6%. To assess when it would make sense to use plastic wrapping from the ecological perspective, we calculated the environmental break-even point for using plastic wrapping for cucumbers (**Fig. 4**). We quantified the minimum reduction in food loss at retail ( $\Delta W$ , %) that must be brought about by plastic wrapping, so that the positive impact of food waste reduction exceeds the negative impact due to plastic. The green area in **Fig. 4** indicates from which point onwards the use of plastic packaging is worthwhile and beneficial for the environment. In this region, the benefits of food waste reduction on climate change surpass the negative environmental impact due to plastic wrapping.

From our analysis, we found that the environmental break-even point is at a food loss of 8.3%, meaning a reduction of 1.1% for the food waste between the scenarios without and with packaging (indicated by the point of crossover in **Fig. 4**). Hence, if the use of plastic wrapping brings down the food loss at retail from 9.4% to 8.3%, it already makes sense to use it from an environmental perspective. Plastic wrapping the cucumbers imported from Spain to Switzerland already lowers food waste at retail by an estimated 4.8% (i.e., from 9.4% to 4.6%) in the current case study (indicated by the dotted blue line in **Fig. 4**), with a net lower environmental impact of 125 kg CO<sub>2</sub>-eq per tonne of cucumber sold at retail. This reduction in food waste is clearly much more than the environmental break-even point of 1.1%. Therefore, from a climate change perspective, its use makes sense in the current supply chain. Moreover, plastic wrapping contributes further to indirect food waste reduction in households due to prolonged shelf life (Denkstatt, 2017). This presents a very challenging limit to compete with for any other strategies to preserve cucumbers without plastic wrapping, for example, by increased cooling within the supply chain.



**Figure 4:** Break-even analysis to indicate when the positive impact on climate change of food waste reduction due to plastic packaging surpasses the negative impact of additional plastic waste. The region shaded in green indicates when it makes sense to use packaging from an environmental perspective. The reduction in food waste ( $\Delta W$ , %) corresponds to the difference in food waste at retail between scenarios 1 and 2. The Y-axis reflects the corresponding difference in environmental impact. The current scenario is indicated by the dotted blue line, where plastic packaging of imported cucumbers lowers food waste at retail by an estimated 4.8%, with a net lower environmental impact of 125 kg CO<sub>2</sub>-eq per tonne of cucumber sold at retail.

### 4. Discussion

In the cucumber supply chain from Spain to Switzerland, plastic wrapping has a protective function and is part of the solution to reduce avoidable food waste. Although perceived as an unnecessary evil by consumers, plastic packaging helps to protect the cucumbers from losing moisture, consequently prolonging their longevity and consumer acceptability without the use of additives. Few consumers acknowledge the environmental impact and monetary costs of the food wasted due to the absence of plastic packaging (Aschemann-Witzel, de Hooge, Amani, Bech-Larsen, & Oostindjer, 2015). Consumers can be made more aware that cucumbers lost due to inadequate packaging usually have a higher environmental cost than the wrapping. Therefore, in this case study, it makes sense to use plastic packaging as a strategy to lower cucumber waste.

Another matter of concern is that the environmental impact of plastic and packaging is highly overestimated by consumers (Bilstein, 2019; Wynes & Nicholas, 2017). In comparison to the impact due to other personal actions such as lower air travel, the impact due to plastic is, in reality, much lower (Semadeni, 2020). It is crucial to explain the benefit of plastic packaging to consumers, educating them on food waste and the role of packaging in sustainability and lowering food waste. For example, this could be in the form of printing this message on the plastic package, making use of climate labels associated with food miles (Grunert, Hieke, & Wills, 2014), or conducting awareness-raising campaigns to highlight the necessity of plastic packaging for specific perishable food commodities.

Besides plastic wrapping, other solutions could be applied to lower the food waste in the cucumber supply chain and to prolong the shelf life of cucumbers. These include maintaining a high relative humidity at all times during transport and retail, cooling the cucumbers at retail, or using biodegradable packaging. However, it is imperative to ensure that these solutions do not harm the environment more by causing higher food loss or inducing a much higher energy consumption due to additional refrigeration. Break-even analysis emerges as an effective tool to determine the benchmark or threshold criteria that all such solutions need to match, so as to be ecologically equal or better than plastic wrapping.

The present study provides a compelling case for unveiling the trade-off between food waste and plastic packaging of food. Even though plastic packaging has its own associated impacts, it can significantly lower food waste in the entire supply chain, thereby lowering the net environmental impacts. Similar findings have been reported for other products such as apples (Silvenius et al., 2011), cheese (Wohner et al., 2019), steaks (Denkstatt, 2017), and bread (Williams & Wikström, 2011). Well-meaning intentions towards sustainability by reducing plastic packaging too much can therefore have an adverse effect by increasing the indirect environmental impact due to food waste ("Aldi, Edeka, Penny, Rewe: Gurken aus Spanien landen tonnenweise im Müll - FOCUS Online," 2019). It is paramount for consumers to know and understand that additional vegetables are lost in the absence of packaging, and these losses can have a higher environmental cost than the package itself. Awareness of this balance is important to bring about a shift in the perceptions of food system stakeholders, packaging designers, and consumers alike, as 'sustainability' may not always be synonymous with 'the absence of packaging'.

### 5. Conclusions

Overall, the key conclusions based on this analysis are as follows:

- Plastic wrapping contributes to only about 1.0% of the CO<sub>2</sub>equivalent impacts along the entire cucumber import supply chain from Spain to Switzerland.
- Cucumber wrapping leads to food waste reduction and results in a net benefit in climate change impact in the current supply chain, even when the added impacts of the packaging are taken into account.
- Every unwrapped cucumber thrown away has the same impact on climate change as the amount of plastic used to wrap 93 cucumbers.
- If, by adding the plastic packaging, we lower the food waste at retail even by 1.1%, the net environmental impact of the supply chain will be lower. In the supply chain of cucumbers imported from Spain to Switzerland, plastic wrapping reduces food waste at retail by an estimated 4.8% (from 9.4% to 4.6%). Therefore, the use of plastic wrapping already presents an environmental benefit with respect to climate change, and any other strategies to replace it must compete with this challenging limit.

#### Acknowledgments

The authors declare that this study received funding from the Coop Sustainability Fund. The funder was not involved in the analysis, interpretation of data, the writing of this article or the decision to submit it for publication.

### **Author contributions**

T.D. conceptualized this study and performed project administration; T.D. wrote the proposal and secured project funding; T.D., C.S., E.C., and R.H. developed the methodology for this study; C.S. and E.C. performed calculations, data analysis and interpretation; C.S. performed visualization of the results and wrote the original draft of the manuscript with key inputs from T.D., E.C., and R.H.; T.D., R.H., S.S., K.S., and D.O. critically reviewed and edited the manuscript; C.S. and E.C. revised the manuscript based on their suggestions.

# References

Aldi, Edeka, Penny, Rewe: Gurken aus Spanien landen tonnenweise im Müll - FOCUS Online. (2019). Retrieved February 3, 2020, from https://www.focus.de/finanzen/news/aldi-edekarewe-penny-wegen-plastik-bann-gurken-aus-spanien-landentonnenweise-im-muell id 11208969.html

Aschemann-Witzel, J., de Hooge, I., Amani, P., Bech-Larsen, T., &

Oostindjer, M. (2015). Consumer-Related Food Waste: Causes and Potential for Action. *Sustainability*, 7(6), 6457–6477. https://doi.org/10.3390/su7066457

- Atlas, G. C. (2018). CO2 Emissions | Global Carbon Atlas. Retrieved May 18, 2020, from http://www.globalcarbonatlas.org/en/CO2-emissions
- Baier, U., Mosberger, L., Gröbly, D., Buchli, J., & Müller, C. (2016). Schlussbericht Organische Verluste aus der Lebensmittelindustrie in der Schweiz: Massenflussanalyse nach Branchen und Beurteilung von Vermeidung / Verwertung. Winterthur : Zürcher Hochschule für Angewandte Wissenschaften.
- Barlow, C. Y., & Morgan, D. C. (2013). Polymer film packaging for food: An environmental assessment. *Resources, Conservation* and Recycling, 78, 74–80. https://doi.org/10.1016/j.resconrec.2013.07.003
- Bilstein, F. (2019). What reduces our personal CO2 footprint? We have no clue! Retrieved February 3, 2020, from LinkedIn website: https://www.linkedin.com/pulse/what-reduces-ourpersonal-co2-footprint-we-have-clue-frank-bilstein
- Clune, S., Crossin, E., & Verghese, K. (2017). Systematic review of greenhouse gas emissions for different fresh food categories. *Journal of Cleaner Production*, 140, 766–783. https://doi.org/10.1016/j.jclepro.2016.04.082
- Davis, J. (2011). Emissions of greenhouse gases from production of horticultural products : analysis of 17 products cultivated in Sweden. In *undefined*. Gothenburg.
- Denkstatt. (2017). *How Packaging Contributes to Food Waste Prevention*. Retrieved from www.denkstatt.at
- Dhall, R. K., Sharma, S. R., & Mahajan, B. V. C. (2012). Effect of shrink wrap packaging for maintaining quality of cucumber during storage. *Journal of Food Science and Technology*, 49(4), 495–499. https://doi.org/10.1007/s13197-011-0284-5
- Georg, S. (2019). Distance calculator web tool. Retrieved July 21, 2021, from https://www.distance.to/
- Girgenti, V., Peano, C., Baudino, C., & Tecco, N. (2014). From "farm to fork" strawberry system: Current realities and potential innovative scenarios from life cycle assessment of non-renewable energy use and green house gas emissions. *Science of The Total Environment*, 473–474, 48–53. https://doi.org/10.1016/J.SCITOTENV.2013.11.133
- Gold Standard. (2016). Gold Standard Supply Report Q1 2016: Better information for better decision-making.
- Grunert, K. G., Hieke, S., & Wills, J. (2014). Sustainability labels on food products: Consumer motivation, understanding and use. *Food Policy*, 44, 177–189. https://doi.org/10.1016/j.foodpol.2013.12.001
- Hanssen, O. J., Vold, M., Schakenda, V., Tufte, P. A., Møller, H., Olsen, N. V., & Skaret, J. (2017). Environmental profile, packaging intensity and food waste generation for three types of dinner meals. *Journal of Cleaner Production*, 142, 395– 402. https://doi.org/10.1016/j.jclepro.2015.12.012
- Hischier, R. (2019). Schwierige Suche nach Plastikalternativen. *Migros-Magazin*. Retrieved from https://www.migrosmagazin.ch/schwierige-suche-nachplastikalternativen
- IPCC. (2013). Climate Change 2013: The Physical Science Basis. Retrieved May 15, 2020, from http://www.climatechange2013.org/images/report/WG1AR5\_ Frontmatter FINAL.pdf
- Kawecki, D., Scheeder, P. R. W., & Nowack, B. (2018). Probabilistic material flow analysis of seven commodity plastics in Europe. *Environmental Science and Technology*, 52(17), 9874–9888. https://doi.org/10.1021/acs.est.8b01513
- Molina-Besch, K., Wikström, F., & Williams, H. (2019, January 28). The environmental impact of packaging in food supply chains—does life cycle assessment of food provide the full picture? *International Journal of Life Cycle Assessment*, Vol. 24, pp. 37–50. https://doi.org/10.1007/s11367-018-1500-6
- Nemecek, T., Jungbluth, N., i Canals, L. M., & Schenck, R. (2016, May 1). Environmental impacts of food consumption and nutrition: where are we and what is next? *International*

Journal of Life Cycle Assessment, Vol. 21, pp. 607–620. https://doi.org/10.1007/s11367-016-1071-3

Ness, B., Urbel-Piirsalu, E., Anderberg, S., & Olsson, L. (2007, January 15). Categorising tools for sustainability assessment. *Ecological Economics*, Vol. 60, pp. 498–508. https://doi.org/10.1016/j.ecolecon.2006.07.023

Phal, S., Backhaus, T., Bessa, F., van Calster G., Contzen, N., Cronin, R., ... Kelly, F. (2019). A Scientific Perspective on Microplastics in Nature and Society. *Science Advice for Policy by European Academies (SAPEA)*. https://doi.org/10.26356/microplastics

Semadeni, P. (2020). Plastic packaging and climate protection – Is zero waste the solution? Retrieved May 15, 2020, from https://www.logoplastic.ch/en/newsevents/blog/blogdetails/news/plastic-packaging-and-climate-protection-iszero-waste-the-solution-1

Silvenius, F., Katajajuuri, J.-M., Grönman, K., Soukka, R., Koivupuro, H.-K., & Virtanen, Y. (2011). Role of Packaging in LCA of Food Products. In *Towards Life Cycle Sustainability Management* (pp. 359–370). https://doi.org/10.1007/978-94-007-1899-9 35

Stoessel, F., Juraske, R., Pfister, S., & Hellweg, S. (2012). Life cycle inventory and carbon and water foodprint of fruits and vegetables: Application to a swiss retailer. *Environmental Science and Technology*, 46(6), 3253–3262. https://doi.org/10.1021/es2030577

Vinyes, E., Asin, L., Alegre, S., Muñoz, P., Boschmonart, J., & Gasol, C. M. (2017). Life Cycle Assessment of apple and peach production, distribution and consumption in Mediterranean fruit sector. *Journal of Cleaner Production*, 149, 313–320.

https://doi.org/10.1016/J.JCLEPRO.2017.02.102

Wernet, G., Bauer, C., Steubing, B., Reinhard, J., Moreno-Ruiz, E., & Weidema, B. (2016). The ecoinvent database version 3 (part I): overview and methodology. *International Journal of Life Cycle Assessment*, 21(9), 1218–1230. https://doi.org/10.1007/s11367-016-1087-8

White, A., & Lockyer, S. (2020). Removing plastic packaging from fresh produce – what's the impact? *Nutrition Bulletin*, 45(1), 35–50. https://doi.org/10.1111/nbu.12420

Wikström, F., Williams, H., Verghese, K., & Clune, S. (2014). The influence of packaging attributes on consumer behaviour in food-packaging life cycle assessment studies - A neglected topic. *Journal of Cleaner Production*, 73, 100–108. https://doi.org/10.1016/j.jclepro.2013.10.042

Williams, H., & Wikström, F. (2011). Environmental impact of packaging and food losses in a life cycle perspective: A comparative analysis of five food items. *Journal of Cleaner Production*, 19(1), 43–48.

https://doi.org/10.1016/j.jclepro.2010.08.008 Wohner, B., Pauer, E., Heinrich, V., & Tacker, M. (2019).

Packaging-related food losses and waste: An overview of drivers and issues. *Sustainability*, *11*(1), 264. https://doi.org/10.3390/su11010264

WRAP. (2018). Evidence review: Plastic packaging and fresh produce. Retrieved from https://www.wrap.org.uk/content/evidence-review-plasticpackaging-and-fresh-produce

Wynes, S., & Nicholas, K. A. (2017). The climate mitigation gap: Education and government recommendations miss the most effective individual actions. *Environmental Research Letters*, 12(7). https://doi.org/10.1088/1748-9326/aa7541

Zarei, M. J., Kazemi, N., & Marzban, A. (2019). Life cycle environmental impacts of cucumber and tomato production in open-field and greenhouse. *Journal of the Saudi Society of Agricultural Sciences*, 18(3), 249–255. https://doi.org/10.1016/j.jssas.2017.07.001