Battery Testing @ EMPA



M. Held, D. Adams, D. Bachmann, E. Cuervo Reyes, E. Stilp, U. Sennhauser EMPA, Reliability Science and Technology Laboratory, CH-8600 Dübendorf

Introduction

Rechargeable Lithium-ion batteries are ubiquitous in consumer electronics such as cell phones, laptops and tablet computers. Due to their high energy density they were introduced in automotive and aerospace applications and emerge now also into large energy storing facilities. Depending on the materials for the anode, cathode, and electrolyte the voltage, capacity, lifetime, and safety of Lithium-ion batteries can change dramatically. The Reliability Science and Technology Laboratory performs cell and battery characterization, degradation and lifetime testing as well as modelling and materials analysis. Automated test stations provide a unique capability for characterization and testing of cells, cell packs and large batteries.

Cell Testing

The 12-channel cell tester will is used to perform research on degradation and failure mechanisms of electrochemical storage units, i.e. mainly Lithium-ion cells. The cell tester is equipped with a multiplexed frequency response analyzer (1 mHz to 30 kHz) for comprehensive impedance characterization. Customized charge / discharge profiles (time and current, power, or voltage) with a resolution of 10ms enables real life stress testing.

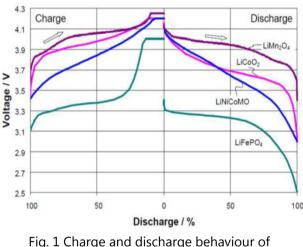
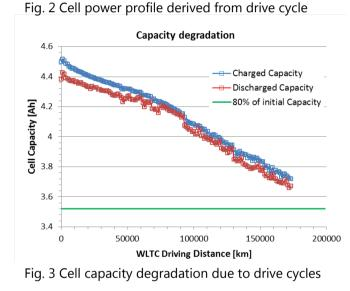


Fig. 1 Charge and discharge behaviour of different Li-Ion cell cathode materials

300 200 ≥100 Power 0 -100 -200 -300 0 300 600 900 1200 1500 1800 Time [s]

400



Cell Tester Specification Voltage 5V ± 1mV Current 100A ± 50mA, 300A ± 150mA Minimum step time 10ms

Safety chambers

Chamber volume 2 x 210 liters Temperature range -40°C to +100°C N2 Inertisation Overpressure exhaust, Safety locks

Battery Testing

The large 500 kW battery tester with grid feedback is a unique facility in Switzerland for the characterization and stress testing of high power batteries used in electro-mobility and energy storage. The battery under test is placed in a temperature controlled safety container (-30°/+30° C) made inert with nitrogen. Several robust gas, temperature and flame sensors monitor the battery under test and the atmosphere in the container. A self program stored control system guarantees for reliable and safe operation. Worst case scenarios such as fire and explosion are contained by a sand extinguisher and pressure relief panels.



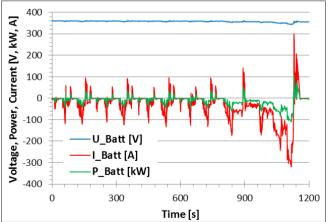


Fig. 4 Drive cycle stress profile for electric car Li-Ion battery

Battery Tester Specification

Voltage 50 to 500V ± 2V Current 1000A ± 5A dI/dt = 50ms (25-100%) Minimum step time 100ms Waveform: test drive cycles Total Harmonic Distortion <1.5% AC ripple < 2.5% Converter efficiency > 91%

Contact

Marcel Held Phone: +41 58 765 42 82 marcel.held@empa.ch Dr. Evelyn Stilp Phone: +41 58 765 40 55 evelyn.stilp@empa.ch Dr. Urs Sennhauser Phone: +41 58 765 41 73 urs.sennhauser@empa.ch

Acknowledgement

We would like to acknowledge the financial support from Competence Center of Energy and Mobility (CCEM) projects Ultra-Fast Charging for Electric Vehicles (UFCEV), Customized Hybrid Powertrains (Cohyb) and From Advanced Materials to a Safe Device (FAMSADI).